

Mackenzie ChinaAMC All China Bond Fund Series F

Fixed Income & Money Market


Compound Annu	alized I	Returns‡	07/31/2024
1 Month			1.7%
3 Months			4.4%
Year-to-date			10.3%
2 Years			9.0%
Since inception (Oct. 2	021)		4.8%
Regional Allocati	on		06/30/2024
CASH & EQUIVALEN Cash & Equivalents OVERALL China	TS		15.0% 85.0%
Sector Allocation			06/30/2024
Corporate Bonds Foreign Fixed Income	50.5% 34.5%	Cash & Equivalent	ts 15.0%
Credit Allocation	***		07/31/2024
AAA	0.0%	В	0.0%
Δ Δ	0.0%	CCC & Bolow	0.0%

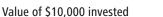
AAA	0.0%	В	0.0%
AA	0.0%	CCC & Below	0.0%
A	11.5%	NR	64.8%
BBB	3.3%	Cash & Equivalents	16.1%
BB	4.2%	Equities	0.0%

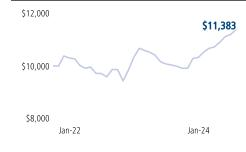
Portfolio Managers

China Asset Management Co. Frank Zheng

Calendar Year Returns (%)







Major Holdings**	06/30/2024
Major Holdings Represent 51.6% of the fu	ınd
China Construction Bank Corp. 2.60% 05-25-2025 Agricultural Development Bank of China 3.92% 06-18-2051	7.6% 6.4%
Bank of Communications Co. Ltd. 2.80% 03-29-2026	5.9%
China Development Bank 3.49% 11-08-2041	5.8%
Government of China 3.81% 09-14-2050	5.3%
Bank of China Ltd. 0% 07-31-2024	4.9%
The Export-Import Bank of China 2.57% 06-10-202	25 4.2%
Central Plaza Development Ltd. F/R 05-14-2171	4.2%
Government of China 3.39% 03-16-2050	3.9%
The Export-Import Bank of China 2.50% 10-13-202	26 3.4%
TOTAL NUMBER OF FIXED INCOME HOLDINGS:	33

TOTAL NUMBER OF FIXED INCOME HOLDINGS: 33

Fund Risk Measures

Fund Risk Measure is not available for funds with a history of less than three years.

Source: Mackenzie Investments

07/31/2024 Key Fund Data

07/31/2024

Total Fund Assets	\$22.5 million
NAVPS (07/31/202	c\$10.63
MER (as of Mar. 20	4): F: 0.91% A: 1.98%
Management Fee	F: 0.65% A: 1.55%
	35% Bloomberg Barclays China
Trea	sury & Policy Bank TR Hed CAD +
Benchmark	35% Bloomberg Barclays China
:	Treasury + Policy Bank + 30%
	loomberg Barclays Asia Ex-Japan
	USD Credit China HY hed CAD
Lact Paid Dictribu	op:

Last Paid Distribution:				
SERIES	FREQUENCY	AMOUNT	DATE	
F	Monthly	0.0225	7/19/2024	
A	Monthly	0.0139	7/19/2024	
FB	Monthly	0.0216	7/19/2024	
PW	Monthly	0.0179	7/19/2024	
PWFB	Monthly	0.0244	7/19/2024	

Fund Codes:					
SERIES (C\$)	PREFIX	FE	BE *	LL2 *	LL3 *
F	MFC	8303			_
А	MFC	—	8298	8300	8299
FB	MFC	8304	—	—	—
PW	MFC	8306	—	—	—
PWFB	MFC	8307	—		—
Additional fund series available at					

mackenzieinvestments.com/fundcodes

Why Invest in this fund?

- Access the Chinese bond market, which cannot be ignored as the world's second largest fixed income market.

 Chinese bonds hold potential for higher income than developed markets, with low correlation to developed and emerging markets.

• Established in 1998, portfolio manager ChinaAMC is a specialist in this market.

Risk Tolerance

07/31/2024

LOW	MEDIUM	HIGH



[•] Effective June 1, 2022, the redemption charge purchase option, and the low-load purchase option are no longer available for purchase, including those made through systematic purchase plans such as preauthorized contribution plans. Switching from securities of a Mackenzie Fund previously purchased under the redemption charge or low-load purchase options to securities of another Mackenzie Fund, under the same purchase option, will continue to be available until such redemption schedules expire.

" The major holdings of the Fund may, but do not necessarily, represent the largest holdings of the Fund. Rather, the major holdings are selected for their overall significance in evaluating the investment portfolio. "Credit ratings and rating categories are based on ratings issued by a designated rating organization.

⁴ Commissions, trailing commissions, management fees, and expenses all may be associated with mutual fund investments. Please read the prospectus before investing. The indicated rates of return the historical annual compounded total returns as of July 31, 2024 including changes in unit value and reinvestment of all distributions and do not take into account sales, redemption, distribution, or optional charges or income taxes payable by any securityholder that would have reduced returns. Mutual funds are not guaranteed, their values change frequently and past performance may not be repeated. Standard deviation provides a measure of the variability of returns that have occurred relative to the average return. The higher the standard deviation, the greater is the range of returns that has been experienced. Standard deviation is commonly used as a measure of risk.